



LF1D/LF2D Series LED Illumination Units



IDEC, trusted name that supplies reliable industrial products, offering the best LED illumination units.

Illumination for industrial purposes are required to guarantee resistance against harsh environments subject to water, oil, and metal chips, while providing brightness specified by standards. IDEC's LUMIFA LED Illumination units ensure long service life, energy savings, low heat generation, cleanliness and high resistance against shock. The LUMIFA series achieves high environment resistance and brightness required to ensure safety in working environments. The slim profile design of the highly bright LED modules and efficient heat dissipation technology is ideal for installation in various machines and equipment.

LF1D/LF2D Series LED Illumination Units

Brightest in its class, excellent power savings. The optimal optical design achieves high brightness both at both the center and edges. IP67f degree of protection.



Stainless Steel (Note 2) Aluminum Diecast Reinforced Glass (Note 1)

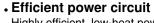
- Degree of protection IP67f (reinforced glass illumination surface). Waterproof, dust-proof, and oil-proof.
- Can be used in environments subject to water, dust, and oil.
- Construction of diecast aluminum (base), stainless steel (front), and reinforced glass. Resistant against flying chips.
- Note 1: Polycarbonate available for applications such as food machines.
- Note 2: LF2D is in aluminum diecast.

High Brightness, Energy Savings, and Compact Size!

Brightest in its class

The optimal optical design achieves high brightness. Achieves illuminance specified by EN1837: 1999, 4.2. (1100 lx at 1m directly below)

Heat Dissipation
 Heat is dissipated by the aluminum housing efficiently



Highly efficient, low-heat power circuit.

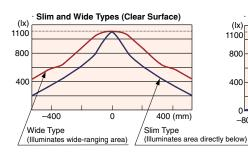
Glare prevention

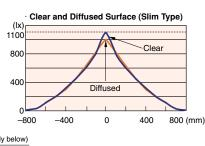
Diffused type available to prevent glaring light and reflection. (EN1837: 1999, 4.3.)

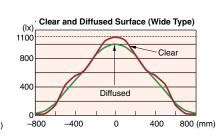


Optimal Light Distribution

• Distribution Characteristics (reference value at 1.0m)







LF series LED Illumination Units

LED illumination generate very little heat, unlike incandescent and halogen lamps. Low heat:

Long service life: Maintenance-free operation for 50,000 hours.

Vibration/shock resistance: Highly resistant.

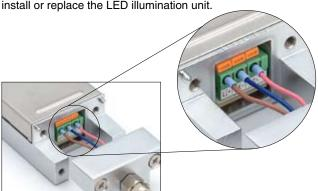
Less power consumption when compared with fluorescent lamps, contributing to CO2 reduction. Energy saving:

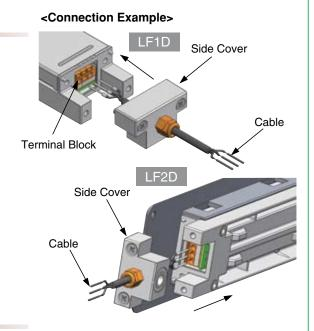
RoHS compliant: Environmentally friendly compared with mercury-laden fluorescent lamps.

Easy Maintenance

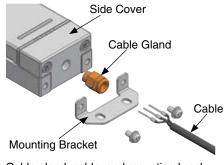
Spring-clamp terminal blocks

Removable direct plug-in terminal block and spring clamp connections ensure a high quality connection, making it easy to install or replace the LED illumination unit.

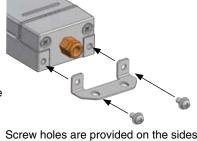




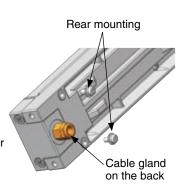
Accessories



Cable gland, cable, and mounting brackets are also available as accessories for installation in various applications.



Screw holes are provided on the sides for installation using mounting brackets, and also on the back for direct mounting. Cable can connected from the rear.



Applications

LF₁D

An application in a drilling machine.



LF2D—slim flange design.

Only 5 mm extension from the mounting panel.



LUMIFF LF1D/LF2D LED Illumination Units

Brightest in its class, excellent power savings. Optimal optical design achieves high brightness at both the center and periphery. IP67f degree of protection.

- LED provides energy-savings, long-life, space-saving and no-maintenance advantages.
- Illumination surface variety—reinforced glass or polycarbonate, both in clear or diffused type.
- IP67f degree of protection (polycarbonate: IP67)
- Robust housing of aluminum diecast and stainless steel.
- Thin and slim profiles allow installation in space-limited areas.
- Even low profile is available with the sleek design of LF2D. Resistant to dust build up on the surface.

Application examples

Machine tools, food processing equipment, automatic manufacturing machines, printing machines, production system, test equipment, refrigeration and freezers.







Types

LF1D (Illumination color: white)

• EFTD (Illumination color: white)								
Туре			Slim Type	(LF1D-E)	Wide Type (LF1D-F)			
Appearance					THE STATE OF THE S			
LED Arrangement			10 LEDs	× 1 row	7 LEDs × 2 rows			
Optional Accessories			Illuminatio	n Surface	Illumination Surface			
Cable Gland LF9Z-A11	Cable LF9Z-C05	Mounting Bracket LF9Z-B11, -B12	cket Clear Reinforced Glass Clear Polycarbonate		Clear Reinforced Glass	Clear Polycarbonate		
Without (Cable gland hole on	_	_	LF1D-E2F-2W	LF1D-E3G-2W	LF1D-F2F-2W	LF1D-F3G-2W		
the side of LF1D)		With	LF1D-E2F-2W-101	LF1D-E3G-2W-101	LF1D-F2F-2W-101	LF1D-F3G-2W-101		
Without (Cable gland hole on	_	_	LF1D-E2F-2W-200	LF1D-E3G-2W-200	LF1D-F2F-2W-200	LF1D-F3G-2W-200		
the back of LF1D)		With	LF1D-E2F-2W-201	LF1D-E3G-2W-201	LF1D-F2F-2W-201	LF1D-F3G-2W-201		
	_	_	LF1D-E2F-2W-300	LF1D-E3G-2W-300	LF1D-F2F-2W-300	LF1D-F3G-2W-300		
With (Side)		With	LF1D-E2F-2W-301	LF1D-E3G-2W-301	LF1D-F2F-2W-301	LF1D-F3G-2W-301		
Willi (Side)	With	_	LF1D-E2F-2W-350	LF1D-E3G-2W-350	LF1D-F2F-2W-350	LF1D-F3G-2W-350		
		With	LF1D-E2F-2W-A	LF1D-E3G-2W-A	LF1D-F2F-2W-A	LF1D-F3G-2W-A		
Mith (Dools)	_	_	LF1D-E2F-2W-400	LF1D-E3G-2W-400	LF1D-F2F-2W-400	LF1D-F3G-2W-400		
		With	LF1D-E2F-2W-401	LF1D-E3G-2W-401	LF1D-F2F-2W-401	LF1D-F3G-2W-401		
With (Back)	With	_	LF1D-E2F-2W-450	LF1D-E3G-2W-450	LF1D-F2F-2W-450	LF1D-F3G-2W-450		
		With	LF1D-E2F-2W-451	LF1D-E3G-2W-451	LF1D-F2F-2W-451	LF1D-F3G-2W-451		

Contact IDEC for cable gland hole other than the standard M8 size.

LE2D (Illumination color: white)

• LF2D (multimation color: white)									
Туре		Slim Type	(LF2D-E)	Wide Type (LF2D-F)					
Appeara	nce								
LED Arrang	ement	10 LEDs	× 1 row	7 LEDs × 2 rows					
Optional Acce	essories	Illuminatio	n Surface	Illumination Surface					
Cable Gland LF9Z-A11	Cable LF9Z-C05	Clear Reinforced Glass	Clear Polycarbonate	Clear Reinforced Glass	Clear Polycarbonate				
Without (cable gland hole on the side of LF2D)	_	LF2D-E2F-2W	LF2D-E3G-2W	LF2D-F2F-2W	LF2D-F3G-2W				
Without (cable gland hole on the back of LF2D)	_	LF2D-E2F-2W-200	LF2D-E3G-2W-200	LF2D-F2F-2W-200	LF2D-F3G-2W-200				
With (Cido)	_	LF2D-E2F-2W-300	LF2D-E3G-2W-300	LF2D-F2F-2W-300	LF2D-F3G-2W-300				
With (Side)	With	LF2D-E2F-2W-A	LF2D-E3G-2W-A	LF2D-F2F-2W-A	LF2D-F3G-2W-A				
Mills (Deels)	_	LF2D-E2F-2W-400	LF2D-E3G-2W-400	LF2D-F2F-2W-400	LF2D-F3G-2W-400				
With (Back)	With	LF2D-E2F-2W-450	LF2D-E3G-2W-450	LF2D-F2F-2W-450	LF2D-F3G-2W-450				

[•] Contact IDEC for cable gland hole other than the standard M8 size.

Accessories

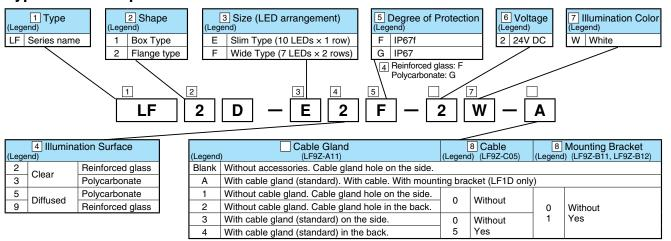
Туре		Material	Type No.	Remarks	Package Quantity
Cable Gland		Brass	LF9Z-A11	M8, applicable wire size: ø3.5 to 5.5 mm	1
Mounting	For LF1D-E (slim type)	Stainless Steel	LF9Z-B11	With mounting screws	2
Bracket	For LF1D-F (wide type)	Stairliess Steel	LF9Z-B12	With mounting screws	2
Cable		PVC	LF9Z-C05	5m	1

Contact IDEC for angle adjustable mounting bracket (LF1D).



L I I I F F [™] LF1D/LF2D LED Illumination Units

Type No. Development



LF1D/LF2D: "100" and "351" are not available.
LF2D: "350" and "**1" (with mounting bracket) are not available.

Specifications

. General Specifications

Series	LF	1D	LF2D				
Туре	Slim	Wide	Slim	Wide			
Rated Voltage	24V DC						
Voltage Range	21.6 to 26.4V DC						
Rated Power (typ.) (at rated voltage)	9W	12.5W	9W	12.5W			
Insulation Resistance	1MΩ minimum (500V DC megger)						
Dielectric Strength	1000V AC 50/60Hz, 1 minute						
Vibration Resistance (damage limits)	Frequency 5 to 55 Hz, amplitude 0.5 mm						
Shock Resistance (damage limits)	1000 m/s ²						
Operating Temperature	-30 to +55°C (no freezing)						
Operating Humidity	45 to 85% RH (no condensation)						
Storage Temperature	-35 to +70°C (no freezing)						
Operating Atmosphere	No corrosive gas						
Life (Note 1)	50,000 hours (The illumination duration in which the brightness maintains a minimum of 70% of the initial value at 25°C.)						
Degree of Protection (Note 2)	IP67f (reinforced glass), IP67 (polycarbonate)						
Material (Note 3)	Housing: Diecast alum Front cover: Stainless Illumination surface: R polycarbonate	steel	Housing and flange: Diecast aluminum Illumination surface: Reinforced glass or poly- carbonate				
Weight (approx.)	LF1D-E**-2W*: 750g LF1D-E**-2W-A*: 950g	LF1D-F**-2W*: 800g LF1D-F**-2W-*: 1000g	LF2D-E**-2W*: 850g LF2D-E**-2W-A*: 1000g	LF2D-F**-2W*: 900g LF2D-F**-2W-A*: 1050g			

Terminal Block Wiring

Slim Type



Wide Type



Applicable ferrules: 0.25 to 0.75 mm² Recommended source: Phoenix Contact: AI 0,25-12 BU, AI 0,34-12 TQ, AI 0,5-12 WH, AI 0,75-12 GY

Note 1: LED life depends on the operating environment.

Note 2: Waterproof or oil-proof characteristics specified by IEC 60529 and JEM1030.

Note 2: Waterproof of oil-proof characteristics specified by IEC. 60529 and JEW 1030.

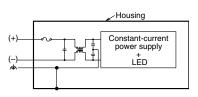
For illumination units without accessories, use a cable gland and cable that satisfy IP67f or IP67 degree of protection.

Note 3: The reinforced glass and polycarbonate illumination surfaces have the same appearance, but have different degrees of protection (IP67f or IP67).

LED Optical Specifications

Series	LF1D				LF2D			
Туре	Slim		Wide		Slim		Wide	
Illumination Surface	Clear	Diffused	Clear	Diffused	Clear	Diffused	Clear	Diffused
Illumination Color	White							
Color Temperature (typ.)			5700K					
Total Luminous Flux (typ.)	600 lm		840 lm		600 lm		840 lm	
Reference Illuminance (typ.) at 1.0m directly below	1100 lx	1000 lx						

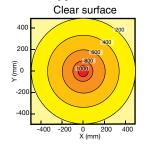
Internal Circuit

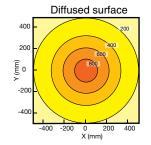


• LED modules and illumination units may vary in illumination color and illuminance.

Illuminance Distribution (LF1D/LF2D) at 1.0m

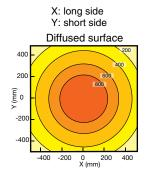
Slim Type





Clear surface 200 (mm) > -200 -400

Wide Type

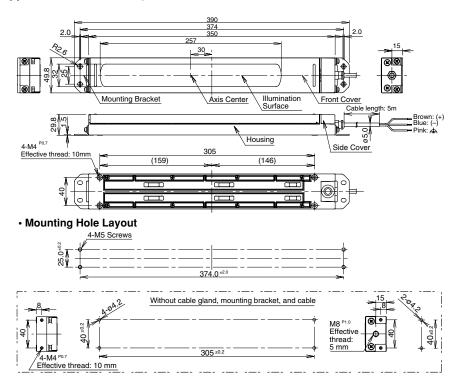


L L IM I F F [™] LF1D/LF2D LED Illumination Units

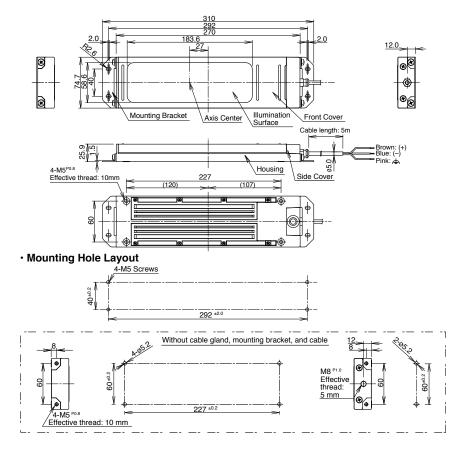
Dimensions

• LF1D-E (Slim Type, 10 LEDs × 1 row)

All dimensions in mm.



• LF1D-F (Wide Type, 7 LEDs × 2 rows)



Dimensions

• LF2D-E (Slim Type, 10 LEDs × 1 row) 310 37.5 15.7 \oplus (1) \oplus **®** 0 6-M5×10 Hexagon Socket Flat Head Screw Axis Center + Gasket (supplied with LF2D) Brown: (+) Blue: (-) Pink: 🚓 Panel thickness: 5 max. Cable Gland Cable length: 5m * External diameter of Waterproof Gasket (supplied with LF2D) cable gland is ø20mm Mounting Hole Layout 6-M5 Screws LF2D-F (Wide Type, 7 LEDs × 2 rows) 217 35 > 14.8 **18** 6-M5×10 Hexagon Socket Flat Head Screw + Gasket (supplied with LF2D) Axis Center 5 max. - Brown: (+) - Blue: (-) - Pink: ♠ Panel thickness: 5 max Cable Gland Cable length: 5m Waterproof Gasket (supplied with LF2D) * External diameter of cable gland is ø20mm Mounting Hole Layout 6-M5 Screws 90±0.2 80 +0.2

LIMIF F[™] LF1D/LF2D LED Illumination Units



Safety Precautions

- Do not disassemble, repair, or modify illumination units. Otherwise electric shock, fire, or malfunction may occur.
- Turn off power to the illumination units before wiring. Make sure of correct wiring, otherwise electric shock or damage may result.
- Do not stare directly into the illumination unit while it is lit, and
- do not project the light to other people, otherwise eyes may
- The illumination unit is a general-purpose industrial electric device. Do not use the illumination unit for electronic equipment which may damage the human body or threaten life in case a malfunction or failure occurs.

Instructions

- Before designing final equipment and powering up illumination units, confirm the specifications described on the instruction sheet. If there is any uncertainty, contact IDEC before powering up illumination units.
- · Apply voltage within the rated value, otherwise the LED elements may be damaged.
- The illumination unit is vulnerable to static electricity. Take sufficient measure for protection against static electricity and voltage surges.
- · Make sure that the illumination unit does not fall during transportation, installation, and operation, otherwise damage may result.
- Do not pull or push the cable of the illumination unit, otherwise damage may result. Allow sufficient slack to the cable while
- Do not apply excessive force to the illumination unit. Do not leave a damaged illumination unit unattended or use a damaged illumination unit.
- Ensure the correct operating temperature around the illumination unit. Otherwise internal temperature rise may result in damage.

- Do not use or store the illumination unit in a place subjected to vibration and shock.
- Do not use the illumination unit in the following places:
 - * Exposed to direct sunlight, near heaters, and at high temperatures
 - * Subject to chemicals, and corrosive gases (Plastic illumination surface types: Iron powder and oil)
 - * Basements, greenhouses, or other humid places
 - * Cold storage warehouses and cooler exhaust outlets (make sure that no freezing occurs)
- Do not loosen screws, otherwise the protection characteristics will be impaired.
- For the LF2D illumination units, make sure to a provide sufficient strength for mounting panel. Required waterproof characteristics cannot be obtained if a distorted mounting panel is used.
- · Use illumination units with a Class 2 power supply.

Specifications and other descriptions in this catalog are subject to change without notice.



IDEC CORPORATION

7-31, Nishi-Miyahara 1-Chome, Yodogawa-ku, Osaka 532-8550, Japan Tel: +81-6-6398-2571, Fax: +81-6-6392-9731 E-mail: marketing@idec.co.ip

IDEC CORPORATION (USA) 1175 Elko Drive, Sunnyvale, CA 94089-2209, USA Tel: +1-408-747-0550 / (800) 262-IDEC (4332) Fax: +1-408-744-9055 / (800) 635-6246

E-mail: opencontact@idec.com

IDEC CANADA LIMITED 3155 Pepper Mill Court, Unit 4, Mississauga, Ontario, L5L 4X7, Canada Tel: +1-905-890-8561, Toll Free: (888) 317-4332

Fax: +1-905-890-8562 E-mail: sales@ca.idec.com IDEC AUSTRALIA PTY. LTD.

2/3 Macro Court, Rowville, Victoria 3178, Australia Tel: +61-3-9763-3244, Toll Free: 1800-68-4332 Fax: +61-3-9763-3255

E-mail: sales@au.idec.com **IDEC ELECTRONICS LIMITED**

Unit 2, Beechwood, Chineham Business Park, Basingstoke, Hampshire RG24 8WA, UK Tel: +44-1256-321000. Fax: +44-1256-327755 E-mail: sales@uk.idec.com

IDEC ELEKTROTECHNIK GmbH Wendenstrasse 331, 20537 Hamburg, Germa Tel: +49-40-25 30 54 - 0, Fax: +49-40-25 30 54 - 24 E-mail: service@idec.de

IDEC (SHANGHAI) CORPORATION Room 608-609, 6F, Gangtai Plaza, No. 700, Yan'an East Road, Shanghai 200001, PRC Tel: +86-21-5353-1000, Fax: +86-21-5353-1263

IDEC (BEIJING) CORPORATION Room 211B, Tower B, The Grand Pacific Building, 8A Guanghua Road, Chaoyang District, Beijing 100026, PRC

E-mail: idec@cn.idec.com

Tel: +86-10-6581-6131, Fax: +86-10-6581-5119

IDEC (SHENZHEN) CORPORATION Unit AB-3B2, Tian Xiang Building, Tian'an Cyber Park, Fu Tian District, Shenzhen, Guang Dong 518040, PRC Tel: +86-755-8356-2977, Fax: +86-755-8356-2944

IDEC IZUMI (H.K.) CO., LTD. Units 11-15, Level 27, Tower 1, Millennium City 1, 388 Kwun Tong Road, Kwun Tong, Kowloon, Hong Kong Tel: +852-2803-8989, Fax: +852-2565-0171 F-mail: info@hk idec.com

IDEC TAIWAN CORPORATION 8F-1, No. 79, Hsin Tai Wu Road, Sec. 1, Hsi-Chih, Taipei County, Taiwan Tel: +886-2-2698-3929, Fax: +886-2-2698-3931 E-mail: service@tw.idec.com

IDEC IZUMI ASIA PTE. LTD.

No. 31, Tannery Lane #05-01, HB Centre 2, Singapore 347788 Tel: +65-6746-1155, Fax: +65-6844-5995 E-mail: info@sq.idec.com

www.idec.com