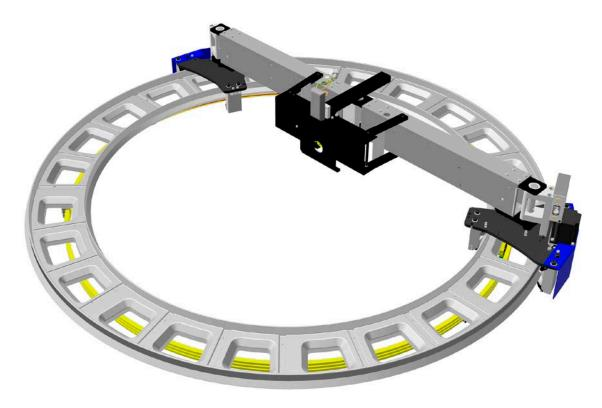
Rotomat

Online Thickness Gauge

K-300 Rotomat KT

The K-300 Rotomat KT is an online film thickness gauge for blown film lines.

Rapid and accurate measurement of film thickness allows the film production process to be tightly controlled. This results in an enhanced film quality that is maintained during the entire production process. Optimizing film thickness profiles contributes to material savings. In addition, material waste during product changes is reduced.



K-300 Rotomat KT

Several thickness sensors with different coatings can be used with the K-300 measuring electronic box. A quick disconnect allows to change the sensor in seconds.

The following standard sensor coatings are available:

CRS Chrome coated sensor for standard films.

Excellent durability with abrasive films.

PVD-2 Plasma coated sensor for slightly sticky films.

Good durability with light abrasive films.

PTFE PTFE coated sensor for sticky films. Short

lifetime with abrasive films.

Further special coatings available upon request.



Rotomat KT - The all-new thickness gauge

Unique from regular scanners, the Rotomat KT rotates continuously in one direction. By eliminating the time required to change directions every 360 degrees, a quick rotation time of 36 seconds is possible on our standard size scanners.

By never changing direction, wear and tear of the mechanical drive components is reduced thereby extending the service life. In addition, the continuous movement requires less power.

The data processor features a LCD panel and a numerical keyboard as easy accessible user interface. A simple setup menu allows to check and adjust process parameters.



Web Interface DP'10

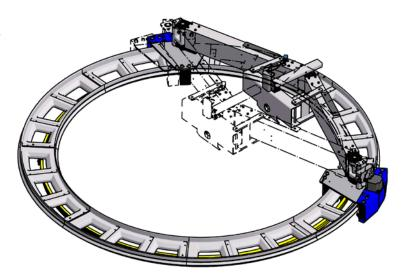
The data processor comes with a user friendly web interface, which allows output of process data and thickness profiles, as well as system configuration and troubleshooting. Remote access to the data processor through the internet is also available.

If a PC is connected to the data processor's Ethernet port, any internet browser can be used to check process data, to visualize the thickness profiles, adjust the process parameters view error diagnostic data. Furthermore, there is direct access to the technical documents of the respective system.

Standard sizes

Using the bending traverse technology a very wide range of bubble size can be covered with a small space requirement. It takes only four different installation sizes to measure anything between 255 and 3900 mm layflat.

Both arms of the bending traverse are moved by a recirculating ballscrew. That allows a much faster movement in radial direction compared to systems with telescopic or linear adjustments.



Size [mm]	Layflat range * min max.[mm]	Bubble diameter min max. [mm]	Surrounding diameter [mm]	
1200	255 - 1800	80 - 1200	2200	
1730	505 - 2600	240 - 1730	2800	
2130	865 - 3200	470 - 2130	3200	
2600	1150 - 3900	650 - 2600	3700	

^{* 4 %} shrink and 40 mm wobbling considered

Special sizes for big bubbles

For those applications where greater than 4000mm layflat is produced, such as agricultural and geomembrane films, we offer custom made units.

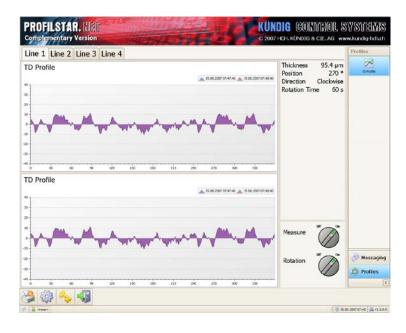
For very large units, we recommend a fixed traverse to maintain mechanical stability. We can cover virtually any range and size. Standard components are utilized which allows us to offer custom solutions with the best cost/performance ratio.



Connections and interfaces

PROFILSTAR.NET

The PROFILSTAR.NET is a complete visualization system for process optimization and quality control. Up to 16 lines, equipped with Kündig thickness gauges and / or layflat control systems, can be connected to one PROFILSTAR.NET unit.



PCD-LINK via RS-422 or UDP/IP Ethernet

The proven PCD-LINK protocol, used for the communication between control system and any Kündig measuring device, is available via UDP/IP Ethernet and also as RS-422 with the new data processor. So it is still compatible with existing host computers but at the same time offers a new and very cost efficient version.

Both ports can be used at the same time, for example one port for the control system and the other port to record the data.

KCS-API and **KCS-Process**

For a fast and easy integration of Kündig measuring devices into Windows based control systems, we now offer a KCS-API (Application Programming Interface) in the widely used programming language C. The KCS-API is delivered as a DLL (Dynamic Link Library) and a KCS Process (Windows application) that acts as a driver.

Analog output / Digital signals

Still available is a connection with an analog signal. In this case, the measured thickness value is transmitted as an analog signal, while the rotation signals are presented in a digital form. Digital inputs can be used to control the thickness gauge.



Technical data K-300 Rotomat KT

Electrical interface values

Power supply 110 - 240 VAC, 50/60 Hz

Power consumption max. 100 VA

Nominal current 0.3 A

Switch-on peak current 1.5 A

Ambient temperature

Data processor max. 40 °C

Measuring electronics max. 70 °C

Measuring head max. 120 °C

Transport and storage -40 °C to 70 °C

Thickness measurement

Measuring principle Capacitive thickness measurement

Suitable for all electrically non-conducting material

Measuring frequency 400 to 450 kHz

Measuring range 5 to 300 μm

> 300 μm on request

Measuring interval 30 ms

Resolution 0.1 μm

Accuracy after calibration 5 to 10 μ m \Rightarrow 0.1 μ m

> 10 μm ⇒ 1%

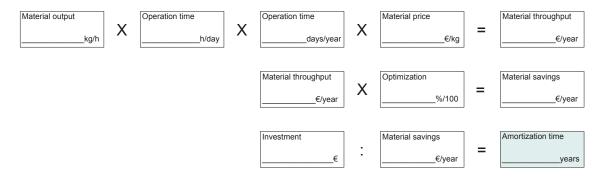
Linearity within range of calibration thickness (± 10%) better than 2%

Ambient conditions

Ambient temperature 23 °C \pm 2 °C

Measured film LDPE-film, at 50 °C approx.

Calculation of amortization



Questionnaire application technology

Company							
Address							
Zip Code		City		Country	1		
Contact pe	erson			E-mail			
Phone				Fax			
We ar	e inter	ested in					
	 Online thickness ga Online thickness ga automatic profile co Offline system for film thickness 		uge and			Width measurement Width measurement and control Meter weight control	
Speci	ficatio	ns of existing line					
	Film width: Film thickness: Throughput: Line speed: Extrusion: Processed materials:		Min Min Min		μm kg/h	Max Max	mm μm kg/h m/min
			☐ Monoextrusion Components		☐ Coextrusion Layers Components per layer		
	IBC: Gusse	eted films:	□ Yes □ Yes			□ No □ No	
	Die: Haul-off: Width of roll at haul-off:		☐ Fixed☐			versing versing	□ Rotating□ Rotating
				mm			
	Rotati	on time:	Min		min	Max	min
	Power supply: Existing measuring and control units: Brand of existing line:		VAC Hz (si		Hz (sin	ngle phase)	
			☐ Thickness gauge ☐ Width measurement ☐ Meter weight control		rement		
					a Line speed control		

E-mail: kcs@kundig-hch.ch **Fax:** +41-55-250 36 01



KÜNDIG GONTROL SYSTEMS

The Gauge Manufacturer for Film Extrusion $\frac{\text{SWISS}}{\text{MADE}}$

Product overview

K-300 Rotomat KT

Online thickness gauge with rotating scanner

KNC-400 Rotomat KT

Online thickness gauge for sticky and sensitive films

KNC-600 Linear Scanner

Online thickness gauge for cast film

K-NDC Rotomat KT

Nuclear online thickness gauge for barrier films

K-300 CF Gauge

Online thickness gauge for quality supervision

S-50

Online thickness gauge for quality supervision

S-100

Capacitive online thickness gauge for barrier films

FE-8

Width measurement and control for lines with or without IBC

FILMTEST

Offline measurement for quality control

PROFILSTAR.NET

Visualization for quality supervision and control

HCH. KÜNDIG & CIE. AG

Joweid Zentrum 11 CH-8630 Rüti ZH / Switzerland

Phone +41 (0) 55 250 3616 Fax +41 (0) 55 250 3601

kcs@kundig-hch.ch www.kundig-hch.ch