

WB/PB 65 Series Eddy-Current and Powder Dynamometers

FEATURES

- 4 Models with Maximum Torque from 10 N·m to 50 N·m (7.3 lb·ft to 36 lb·ft)
- Braking Power: 1.5 kW to 12 kW
- Stable Braking Torque, without Shock
- Low Moment of Inertia
- Low Residual Torque
- Operation in Either Rotational Direction
- Braking Torque Measurement Included
- High Rotational Speed
- Rated Torque Available From Zero Speed (Powder Dynamometers)
- Integrated Optical Speed Sensor



DESCRIPTION

Eddy-Current Brake Dynamometers (WB series) are ideal for applications requiring high speeds and also when operating in the middle to high power range. Eddy-Current Brakes provide increasing torque as the speed increases, reaching peak torque at rated speed. The dynamometers have low inertia as a result of small rotor diameter. Brake cooling is provided by a water

circulation system, which passes inside the stator to dissipate heat generated by the braking power. The water cooling in the WB provides high continuous power ratings (max. 12 kW).

Powder Brake Dynamometers (PB series) are ideal for applications operating in the low to middle speed range or when operating in the middle to high torque range. Powder Brakes provide full torque at zero speed and are water-cooled, allowing for power

ratings up to 3 kW. Both WB and PB Dynamometers have accuracy ratings of $\pm 0.3\%$ to $\pm 0.5\%$ full scale, depending on size and system configuration.

APPLICATIONS

Mounted on test benches, WB/PB 65 Series Dynamometers allow performance and reliability testing on driving elements such as electric motors, combustion engines, hand-held power tools, windshield wiper motors, servomotors, fans, geared motors, reduction gears, pneumatic equipment, hydraulic transmission systems, motors for domestic appliances, starter motors, gas turbines and turbocompressors.

MOTOR TESTING SYSTEMS

Magtrol's M-TEST 5.0 Software is a state-of-the-art motor testing program for Windows®-based data acquisition. Used with a Magtrol DSP6001 Programmable Dynamometer Controller,

Magtrol M-TEST 5.0 Software provides the control of any Magtrol Eddy-Current or Powder Brake Dynamometer and runs test sequences in a manner best suited to the overall accuracy and efficiency of the Magtrol Motor Test System. The data that is generated by Magtrol's Motor Testing Software can be stored, displayed and printed in tabular or graphic formats, and can be easily imported into a spreadsheet.

Written in LabVIEWTM, M-TEST 5.0 has the flexibility to test a majority of motor types in a variety of ways. Because of LabVIEW's versatility, obtaining data from other sources (e.g. thermocouples), controlling motor power and providing audio/visual indicators is relatively easy.

Magtrol's M-TEST 5.0 Software is ideal for simulating loads, cycling the unit under test and motor ramping. Because it is easy to gather data and duplicate tests, the software is ideal for use in engineering labs. Tests can be programmed to run on their own and saved for future use allowing for valuable time savings in production testing and incoming/outgoing inspection.

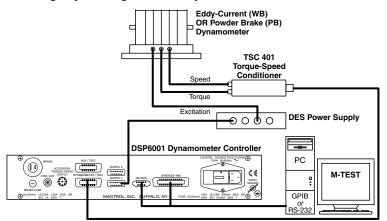
Magtrol offers three types of dynamometer brakes to absorb load: Hysteresis, Eddy-Current and Magnetic Powder. Each type of Dynamometer has advantages and limitations and choosing the correct one will depend largely on the type of testing to be performed. With over 50 models to choose from, Magtrol Sales professionals are readily available to assist in selecting the proper Dynamometer to meet your testing needs.

System Configurations

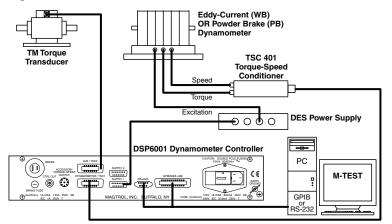
)

SINGLE DYNAMOMETER CONFIGURATIONS

The Dynamometers can be complemented by various electronic modules such as the DES 311 Power Supply, TSC 401 Torque/ Speed Conditioner and DSP6001 High Speed Programmable Dynamometer Controller.

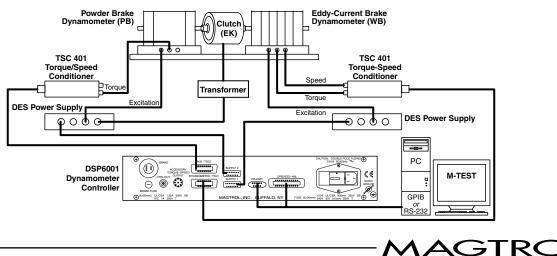


Magtrol also offers In-Line Torque Transducers, which employ a unique non-contact differential transformer torque measuring technology providing extremely accurate torque and speed measurement with superior electrical noise immunity. For a dynamic, high-precision system, the torque transducer can be mounted in line between the unit under test and the dynamometer.



TANDEM CONFIGURATION

Magtrol offers Eddy-Current and Powder Dynamometers mounted in tandem. In tandem, the unique features of each type of dynamometer brake are utilized, allowing the unit under test to be applied with nominal braking torque from zero speed to maximum rotation. The Tandem Dynamometers are available on a number of WB/PB combinations.



E Specifications

EDDY-CURRENT DYNAMOMETER OPERATING PRINCIPLES

The WB Eddy-Current Dynamometers develop their full power at high rotation speeds. The 65 Series is particularly intended

for motors which rotate at high speeds, up to 30,000 rpm. The braking torque depends on the rotation speed.

WB DYNAMOMETER RATINGS

			Drog T	orquo					Max	. Speed	Excitation
Model	Rated	Forque	Drag T De-ene		Nominal In	Rated Power	Rated Speed	standard version	high-speed version (HS)	Current*	
	N∙m	lb∙ft	N∙m	lb∙in	kg∙m²	lb∙ft∙s²	kW	rpm	rpm	rpm	Α
1 WB 65	10	7.3	0.1	0.88	0.82 × 10 ⁻³	6.04×10^{-4}	6	5730	30,000	50,000	2.5
2 WB 65	20	14.7	0.2	1.77	1.55 × 10 ⁻³	1.14 × 10 ⁻³	12	5730	30,000	50,000	5

* Voltage at 20 °C is 30 volts.

Optical Speed Sensor

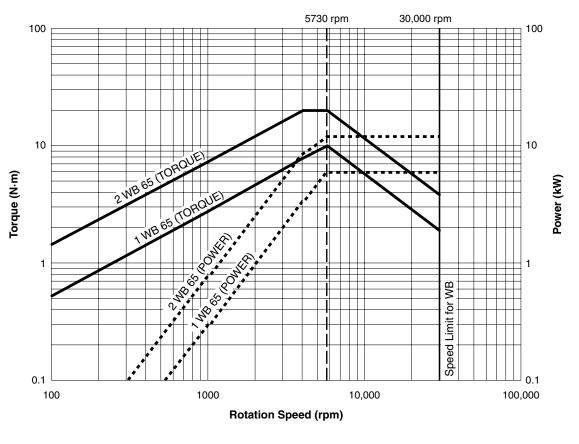
Each 65 Series WB Dynamometer has an optical speed sensor with a 60-bit pulse wheel delivered as standard.

Cooling Water Consumption

For all WB models: $\approx 30 \text{ l/kWh at } \Delta t = 30 \text{ °C}$ (Metric) $\approx 8 \text{ gal/kWh at } \Delta t = 86 \text{ °F}$ (US)

WB TORQUE-SPEED-POWER CURVES

The diagram below shows the characteristic curves for the 65 Series Eddy-Current Dynamometers.



Specifications

POWDER DYNAMOMETER OPERATING PRINCIPLES

The PB Powder Dynamometers contain, as their name suggests, a magnetic powder. The electrical current passing through the coil generates a magnetic field, which changes the property of the powder, thus producing a smooth braking torque through friction between rotor and stator. The Powder Dynamometers (PB) produce their rated torque at zero speed. The element to be tested can be loaded at standstill to determine the starting torque.

Model	Rated Torque			orque ergized	Nominal In	put Inertia	Rated Power	Rated Speed	Max. Speed	Excitation Current*
	N∙m	lb∙ft	N∙m	lb∙in	kg∙m²	lb∙ft∙s²	kW	rpm	rpm	A
1 PB 65	25	18.4	0.5	4.42	0.92 × 10 ⁻³	6.78 × 10 ⁻⁴	1.5	570	3000	2.5
2 PB 65	50	36.8	1.0	8.85	1.71 × 10 ⁻³	1.26 × 10 ⁻³	3	570	3000	5

PB DYNAMOMETER RATINGS

* Voltage at 20 °C is 30 volts.

Optical Speed Sensor

Each 65 Series PB Dynamometer has an optical speed sensor with a 60-bit pulse wheel delivered as standard. For better speed resolution in low speed applications, Magtrol offers a 600-bit or 6000-bit speed pickup (encoder) as an option.

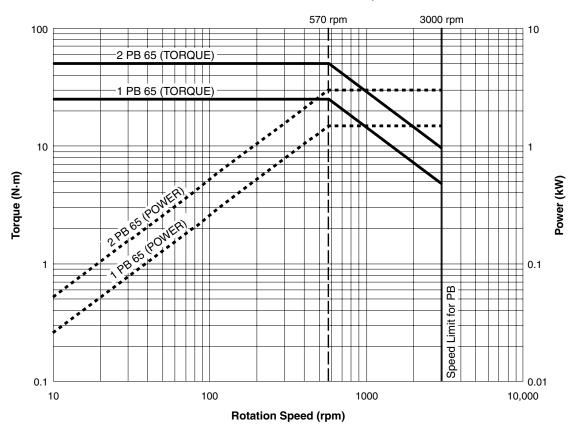
Cooling Water Consumption

For all PB models: $\approx 30 \text{ l/kWh at } \Delta t = 30 \text{ °C}$ (Metric) $\approx 8 \text{ gal/kWh at } \Delta t = 86 \text{ °F}$ (US)

AAGTROL

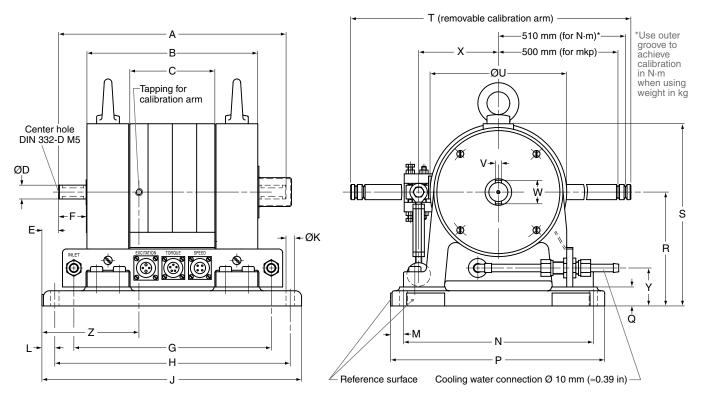
PB TORQUE-SPEED-POWER CURVES

The diagram below shows the characteristic curves for the 65 Series Powder Dynamometers.



Specifications

SINGLE DYNAMOMETER DIMENSIONS



NOTE:

Original dimensions are in Metric unit	. Dimensions converted to English units have been	en rounded up to 2 decimal places.
--	---	------------------------------------

Model	units	Α	В	С		D	Е	F	G	Н	J		Κ	L	М	Ν
	mm	300	225	112	Ø	18h6	22	36	260	310	342	Ø	11	17	17	250
1 WB 65 / 1 PB 65	in	11.81	8.86	4.41	Ø	0.7086 0.7083	0.87	1.42	10.24	12.2	13.46	ø	0.43	0.67	0.67	9.84
	тт	370	295	182	Ø	18h6	22	36	330	380	412	Ø	11	17	17	250
2 WB 65 / 2 PB 65	in	14.57	11.61	7.17	Ø	0.7086 0.7083	0.87	1.42	12.99	14.96	16.22	Ø	0.43	0.67	0.67	9.84

Model	units	Ρ	Q	R	S	Т		U	V	W	Х	Y	Ζ	Weight
	тт	282	25	150 ±0.1	240	1034	Ø	180	6h9	23	105	50	128	55 kg
1 WB 65 / 1 PB 65	in	11.10	0.98	5.909 5.902	9.45	40.71	Ø	7.09	0.2362 0.2351	0.91	4.13	1.97	5.04	121.25 lb
	тт	282	25	150 ±0.1	240	1034	Ø	180	6h9	23	105	50	128	70 kg
2 WB 65 / 2 PB 65	in	11.10	0.98	5.909 5.902	9.45	40.71	ø	7.09	0.2362 0.2351	0.91	4.13	1.97	5.04	154.32 lb

The high-speed version (2 WB 65-HS) has other dimensions. Drawing on request or available at www.magtrol/support/salesdrawings.htm



F Tandem Specifications

TANDEM OPERATING PRINCIPLES

Because the characteristics of the WB and PB Dynamometers are complementary, Magtrol is able to offer them mounted in a tandem setup. Each dynamometer (WB and PB) can autonomously operate according to its own characteristics. An electromagnetic clutch is needed for this application which automatically switches off at the maximum speed of the PB Powder Dynamometer and automatically switches on at zero speed.

TANDEM DYNAMOMETER RATINGS

Model	Rated Torque		Drag T De-ene		Nominal In	put Inertia	Rated Power	Rated Speed	Max. Speed	Excitation Current*
	N∙m	lb∙ft	N∙m	lb∙ft	kg∙m²	lb·ft·s²	kW	rpm	rpm	Α
2 WB 65 + EK + 1 PB 65	25	18.4	0.7	6.19	3.19 × 10 ⁻³	2.35 × 10 ⁻³	12	5730	18,000	5
2 WB 65 + EK + 2 PB 65	50	36.8	1.2	10.62	3.98 × 10 ⁻³	2.93 × 10 ⁻³	12	5730	18,000	5

* Voltage at 20 °C is 30 volts.

Optical Speed Sensor

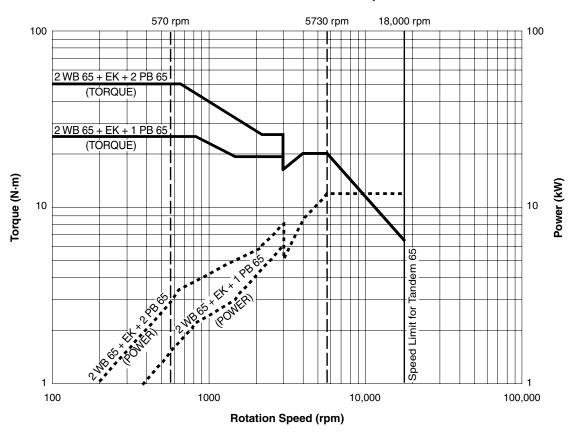
Each 65 Series Tandem Dynamometer has an optical speed sensor with a 60-bit pulse wheel delivered as standard.

Cooling Water Consumption

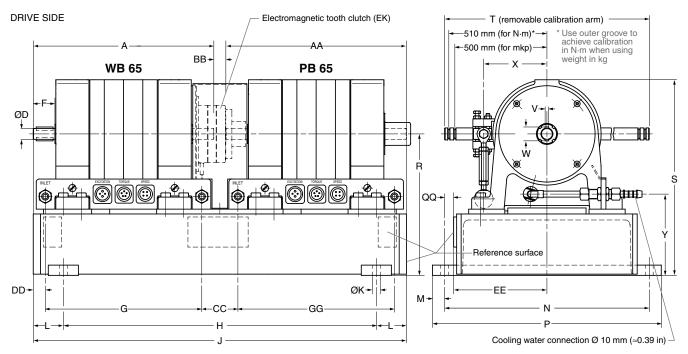
For all Tandem models: $\approx 30 \text{ l/kWh}$ at $\Delta t = 30 \text{ °C}$ (Metric) $\approx 8 \text{ gal/kWh}$ at $\Delta t = 86 \text{ °F}$ (US)

TANDEM TORQUE-SPEED-POWER CURVES

The diagram below shows the characteristic curves for the 65 Series Tandem Dynamometers.



TANDEM DIMENSIONS



NOTE:

Original dimensions are in Metric units. Dimensions converted to English units have been rounded up to 2 decimal places.

Model	units	Α		D	F	G	Н	J		κ	L	М	Ν	Ρ	R	S
	mm	370	Ø	18h6	36	330	590	690	Ø	13	50	20	340	380	235 ±0.02	325
2 WB 65 + EK + 1 PB 65	in	14.57		0.7086 0.7083		12.99	23.23	27.17	Ø	0.51	1.97	0.79	13.39	14.96	9.260 9.244	12.80
	mm	370	Ø	18h6	36	330	660	760	Ø	13	50	20	340	380	235 ±0.02	325
2 WB 65 + EK + 2 PB 65	in	14.57		0.7086 0.7083	1.42	12.99	25.98	29.92	Ø	0.51	1.97	0.79	13.39	14.96	9.260 9.244	12.80

Model	units	Т	V	W	Х	Υ	AA	BB	CC	DD	EE	GG	QQ	Weight
	тт	1034	6h9	23	105	135	300	20	60	20	155 ±0.1	260	15	≈135 kg
2 WB 65 + EK + 1 PB 65	in	40.71	0.2362 0.2351	0.91	4.13	5.31	11.81	0.79	2.36	0.79	6.106 6.098	10.24	0.59	297.62 lb
	mm	1034	6h9	23	105	135	370	20	60	20	155 ±0.1	330	15	≈150 kg
2 WB 65 + EK + 2 PB 65	in	40.71	0.2362 0.2351	0.91	4.13	5.31	14.57	0.79	2.36	0.79	6.106 6.098	12.99	0.59	330.69 lb



Ordering Information

DYNAMOMETER OPTIONS

High Speed (HS)

For testing small/miniature high-speed motors, Magtrol offers a WB 65 Eddy-Current Dynamometer with speed ranges up to 50,000 rpm.

Industrial Version (IS)

Single WB and PB Dynamometers are also available in an industrial version which includes bearing supports, but does not provide a base plate, or torque and speed measurement.

Vertical Mounting (V)

Vertical Mounting is available on the Eddy-Current (WB) Dynamometer only. The vertical version has an adapted bearing fitting and its maximum speed is limited.

Speed Pickup (DG)

All models, including tandems, are equipped with a 60-bit optical speed sensor. On PB Dynamometers, a 600-bit or 6000-bit speed pickup (encoder) is available as an option for low speed applications.

Mechanical Rotor Blocking Device (MB)

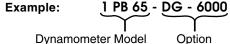
A mechanical rotor blocking device, which allows locked rotor testing, is available for the WB Dynamometer.

DYNAMOMETER MODELS

Eddy-Current	Powder	Tandem
1 WB 65	1 PB 65	2 WB 65 + EK + 1 PB 65
2 WB 65	2 PB 65	2 WB 65 + EK + 2 PB 65

ORDERING INFORMATION

If one of the listed options is desired, please follow the dynamometer model (see table above) with a dash and then the appropriate suffix (as noted in parenthesis). For example, a Model 1 PB 65 Powder Dynamometer with an optional 6000-bit speed pickup is a 1 PB 65 - DG - 6000.



SYSTEM OPTIONS AND ACCESSORIES

	DESCRIPTION	MODEL / PART #
Ś	High Speed Programmable Dynamometer Controller	DSP6001
DINO	Torque-Speed Conditioner (includes necessary cables)	TSC 401/121
TRO	Power Supply (includes necessary cables)	DES 311/121
ELECTRONICS	High Speed Single-Phase Power Analyzer	6510 <i>e</i>
Ξ	High Speed Three-Phase Power Analyzer	6530
SOFT- WARE	M-TEST 5.0 Motor Testing Software	SW-M-TEST5.0-WE
SO	Temperature Testing Hardware	HW-TTEST
	Dynamometer Table (with grooved table top)	005450
0	Transformer (24 VDC) for electromagnetic clutch of tandem dynamometers	234-311-920-011
MISC	Couplings, Thermostatic Sluice, Pressure Sensitive Switch	On Request
2	Water Cooling System for Brake	On Request
	Calibration Weights	On Request

Due to the continual development of our products, we reserve the right to modify specifications without forewarning.



MAGTROL INC

70 Gardenville Parkway Buffalo, New York 14224 USA Phone: +1 716 668 5555 Fax: +1 716 668 8705 E-mail: magtrol@magtrol.com

MAGTROL SA

Centre technologique Montena 1728 Rossens/Fribourg, Switzerland Phone: +41 (0)26 407 3000 Fax: +41 (0)26 407 3001 E-mail: magtrol@magtrol.ch

www.magtrol.com

Subsidiaries in:

Great Britain Germany • France China • India Worldwide Network of Sales Agents



VBPB65-US 03/08