

HF506B50A12, HF506B50C12A

COOLING of HIGH-SPEED CPUs





• FEATURES

Small and light. The ball-bearing fan on the heat sink is highly effective despite its height of only 24.5mm! This renders it highly suitable for high speed CPU's.

VERY LOW POWER CONSUMPTION

An NdFe₂O₃ magnet ensures a high torque of the ball bearing fan motor and maximum conductance of heat and simultaneous low current consumption.

• HIGHEST RELIABILITY AND LIFE EXPECTANCY

The brushless motor is electronically commutated. A special IC is responsible for the electrical control. High reliability is achieved by 100% burn-in.

• SILENT

The air flow performance is increased and the noise reduced by computer-aided optimisation of the impeller and cooling surfaces.

ATTACHMENT

Fixation with a metal-clamping bracket for PGA-Socket no. 5, no. 7 or A (to be supplied).

• ALARM-OUTPUT

An optional speed impulse output enables simple monitoring of the fan speed.

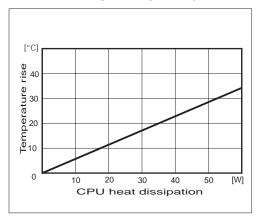
PERFORMANCE

Туре	Operating Voltage [VDC]	Operating Current [mA]	Therm. Res. [K/W] *)	Noise [dB(A)] **)	Op. Temperature (heat sink) °C.	Life Expectancy L ₁₀ / MTBF [h @ 60°C]
HF506B50A12	10.2 <u>12</u> 13.8	140/100	0.55/0.85	30	-10 +80	75000 / 210000
HF506B50C12A	10.2 <u>12</u> 13.8	140/100	0.55/0.85	39	-10 +80	75000 / 210000

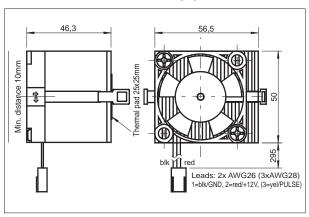
^{*)} Value measured with / without thermal conductive pad

**) Measured at 1m from the side of the fan

AIR PERFORMANCE DIAGRAM



DIMENSION



Technical changes without notice • 05/07



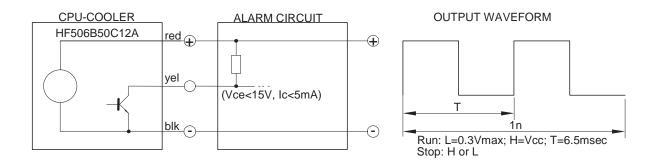


ALARM SIGNAL (Option ...A)

The **SEPA**® HF506B50C12A includes a speed impulse output, which enables monitoring the correct function of the fan. An alarm-board is available on request.

The pulse is like a rectangular wave. The pulse frequency correlates to 2 x rotor speed, OC-output, a pull-up-resistor is needed. At blocked rotor the output signal could be L (\leq 0.3V) or H (Vcc -1.5V).

<u>IMPORTANT:</u> The pulse output is *not* protected against short circuit and must not connect to GND or Vcc without series-resistor. Do not connect not used pulse output to GND or Vcc (insolate).



• ACCESSORIES:

VARP01 Speed control via temperature

• ATTACHMENT:

The HF506B50C12(A) will be fixed with an included metal-clamping bracket for PGA-socket no. 5, no. 7 or A. A thermal conductive pad or (better) a little thermal conductive grease between CPU und CPU-Cooler is needed to get best cooling performance.

IMPORTANT: Do not touch the rotor!

• ELECTRICAL PROTECTION:

The HF506B50C12(A) is permanent protected against false pole of power supply and blocking rotor.

• ORDER INFORMATION:

HF506B50C12 SEPA CPU-Cooler 1000, Ball Bearing, Mounting Clip, CE 215122001 SEPA CPU-Cooler 1000, Ball Bearing, Mounting Clip, Pulse, CE 215232011