wel

come



DOPPLER CABINS



DOPPLER S.A. has been manufacturing lift systems since the beginning of this century. Its founders were a team of mechanical engineers with long term experience in the lift industry, both in the domestic and global market. The company's administration buildings and manufacturing facilities are located in the Industrial Park of Polykastro, north of Thessaloniki, in an area of 11,000m². Offices and warehouse are also located in Athens aiming to fully serve customers in southern Greece.

The combination of designing, manufacturing and trading has given DOPPLER S.A. the flexibility to provide its customers with integrated lift solutions, escalators and parking lifts while maintaining the highest quality and credibility. The company's main policy entails full and immediate support to its customers, orchestrating a large team of experienced engineers and technicians.









Doppler created the **Galaxy** series, for those seeking to combine quality, aesthetics and simplicity. This unique result is achieved by using plastic laminated panels of various colors and designs, combined in harmony with stainless steel corners, false ceilings and floors.

Galaxy cabin with side walls made of plastic laminate R5610HG, plastic floor type G428, handrail HR3, false ceiling FC4, full height car operating panel, corners and entrance posts in brushed stainless steel, stainless steel skirting, half height mirror.




# Proposed selection of **side walls**:



# Proposed selection of **floors**:



Galaxy cabin with side walls made of PVC wenge, floor with CF2 tile, handrail HR3, false ceiling FC5, full height car operating panel at the side, curved corners and entrance posts in brushed stainless steel, half height mirror.



If what matters is durability in demanding conditions, without compromising on esthetics, then the ideal choice is **Inox** series. Side walls and false ceiling made entirely of stainless steel, brushed or mirror, in combination with selected floors and handrails from a wide variety offered by Doppler, create a stylish and, at the same time, durable cabin. Emphasis to detail can be given using special or embossed stainless steel side walls, providing a pure feeling of luxury.

Inox cabin with side walls made of brushed stainless steel, floor type Starlight Black engineered stone, handrail HR4, false ceiling FC6, car operating panel BCK 191, straight corners, beveled half height mirror.


# Proposed selection of side walls:



### Proposed selection of **floors**:



((Car operating panel BC 431, two full height mirrors at 1/3 of the cabin's width.



Can you define Forest? Wood dominates in the forest just like in Doppler **Forest** ® series. For those looking for an environment of high aesthetics and quality, the interior of the **Forest** ® cabin is the perfect choice. **Forest** ® cabins combine horizontal wooden panels with stainless steel grooves, whilst the floor of high quality carpet or engineered stone can offer a unique cozy feeling. Cabins are ideal for residential buildings, hotels and any use where the aim is qualitative "philoxenia".

Forest cabin with wooden horizontal panels 1599, carpet floor dallas ECO 12 cream-coloured, handrail HR3, false ceiling FC7, car operating panel BCG 131, grooves from mirror stainless steel, brushed stainless steel skirting, beveled half height mirror.

# FOREST


# Proposed selection of **side walls**:



# Proposed selection of **floors**:




**Forest** cabin with wooden horizontal panels 1516, floor type Starlight Black engineered stone, handrail HR2, false ceiling FC3, full height car operating panel, half height mirror with sandblasted Doppler's Trademark.



For luxury lovers, **Prestige** series was born. Harmonically combined materials, unlimited variations of false ceilings, handrails, floors and mirrors result to a range from total design to absolute opulence.

Prestige cabin with side walls from plastic laminate 421 lucida, plastic floor PF7, handrail
HR2, false ceiling FC8, full height car operating panel, mirror stainless steel grooves, full
height mirror at rear.






# PRESTIGE


# Proposed selection of side walls:



### Proposed selection of **floors**:



**Prestige** cabin with side walls from gold etched stainless steel etchgoldo1, granite floor, handrail HR4 in gold mirror, false ceiling from gold mirror stainless steel with spot lights, full height car operating panel, curved cabin corners and grooves from inox mirror stainless steel, half height mirror at rear.



Because simple could also be qualitative. **Epoxy** cabin combines these two features. Side walls and false ceiling powder coated \* in high quality and durability, modern spot lights on the ceiling and durable plastic floor make up the affordable solution for many years of daily elevation, with no compromise.

### Proposed selection of **side walls**:



Also available with color shades of pearl (RAL 1036 και RAL 9022) and metallic paint (RAL 9006)

### Proposed selection of **floors**:



Epoxy cabin with side walls painted with powder coating RAL 7042, floor PF1, handrail >>> HR1, false ceiling painted with powder coating RAL 7042 and spot lights, wall mounted car operating panel and half height mirror.

\*The prices of the proposed samples may differ from standard Doppler prices


\* Powder coating is the manufacturing process of coating metal surfaces with special epoxy or polyester resins in order to achieve protection against corrosion and also the desired colour and appearance. For painting surfaces for architectural applications, polyester powders are used. These powders are characterized by high resistance to external conditions. DOPPLER has a special oven of a total length of 32 meters, total area of 160 m2 (square meters) and total volume of 400 m3 (cubic meters). The unlimited variety of colours offered by electrostatic paint is one of the factors that led to today's widespread use. The colour codes are based on the RAL colour matching system.





Are your needs beyond a simple cabin for passenger lift? If your business demands require load lifting, Doppler has the solution. Cabins that can accommodate from some restaurant dishes up to trucks. Robust construction, durable materials, easy installation without compromising aesthetics. Ideal for factories, warehouses, super markets, parking facilities, hospitals and shopping centers.







Carried away by the view? Doppler designs panoramic cabins covering the most demanding design requirements. Square, prismatic, semi-circular or completely circular, Doppler panoramic cabins, are ideal for residential applications, luxury stores or shopping malls.







studio ECO-33


G428

tarasafe

G418

G426













### **Factory - Head Office**

Polykastro Industrial Park, 61200, Greece Tel.: +30 23430 20140, 20150, Fax: +30 23430 23701 E-mail: info@doppler.gr

### **Athens Office - Showroom**

12 Lassani str., 12132 Peristeri, Athens, Greece
Tel.: +30 210 3416210, 210 5789881, Fax: +30 210 3416474
E-mail: infoath@doppler.gr

### Warehouse

Kyrillos, Attiki Odos Exit 4, Aspropyrgos, 19300 Athens, Greece Tel.: +30 210 5595163, Fax: +30 210 5596651

www.doppler.gr

